

# DESSALATOR

## Watermakers

30 years experience in reverse osmosis desalination

## Technical Specification

#### **Duo Model**

- AC and DC Powered
- 230V and 12V/24V
- Reverse Osmosis
- Modular System



#### **Key features**

**Dual Powered** – using two electric motors to drive one high pressure pump. When motoring, the DC motor is the most efficient to use and when running a generator, the AC motor is best.

Automatic fresh water rinsing - keeps the system fresh and clean, prolongs the life of the membranes and back-flushes the pre-filter.

**Manual fresh water rinsing** - a simple turn of a lever means you can give your water-maker an extra rinse when leaving your boat and when returning after a longer period, keeping your membranes fresh, clean and ready to make pure water.

Automatic fresh water transfer to tank - simplifies operation, letting you relax whilst your tanks are replenished. Also features manual override.

Flow-meter - easily monitor the rate of fresh water production.

**Hour-meter** - keeps track of hours run to help analyse performance and establish need for service.

**Automatic shutdown** - with alarm light if the pressure gets too high or if there is no water flow, so the pump cannot run dry.

#### Over 30 years in the making...



**Quiet and reliable** – Fitted with CAT high pressure pumps; the best for reliability and low maintenance with up to 5000 hour service intervals. Supplied mounted on a stainless steel chassis with anti-vibration mounts for durability and quiet operation.

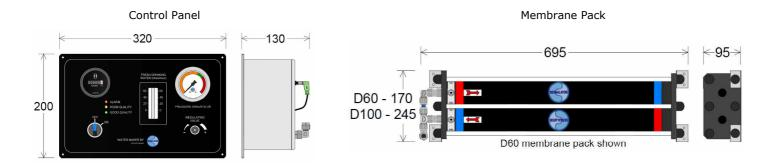
**Optimum performance** – Only Filmtec (Dow Corning) membranes are used for long life, increased output and greater resistance to chlorine.

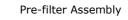
**High quality materials** – Carbon fibre membrane tubes eliminate issues with corrosion and are strong and light - maximising long life.

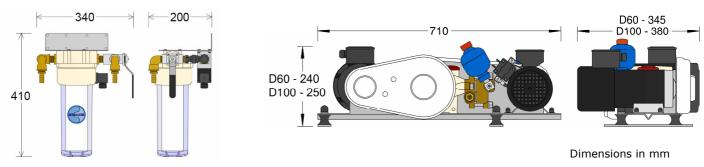


# **System Specifications**

Model	Output (tr/hr)	Weight (kg)	Amp Draw (230V)	Amp Draw (12V)	Amp Draw (24V)
D60 Duo	60	45	4A, 750W Motor	32A, 370W Motor	18A, 370W Motor
D100 Duo	100	50	6A, 1100W Motor	48A, 600W Motor	30A, 600W Motor







High Pressure Pump Assembly

# **Comprehensive installation pack**

Sea water intake fitting: 1/2" Grated scoop with seacock and strainer Waste water discharge fitting: 1/2" Plain chrome type with seacock + hose tail Sea water supply hose: 1/2" Suction x 5 meters + hose clips Waste water discharge hose: 1/2" Delivery x 6 meters + hose clips Product water delivery hose: 3/8" Delivery x 8 meters + hose clips Product water output hose: Blue polypropylene pipe High pressure hose: Flexible hose self-assembly kit Circuit protection: Mains circuit breaker, fuse holder and fuse - 50A @12V, 25A @24V



Advance Yacht Systems, 9 Fernacre Business Park, Budds Lane, Romsey, Hampshire, SO51 0HA Tel: 01794 523900 Fax:01794 523018 Email: info@advanceyacht.co.uk Web: www.advanceyacht.co.uk



